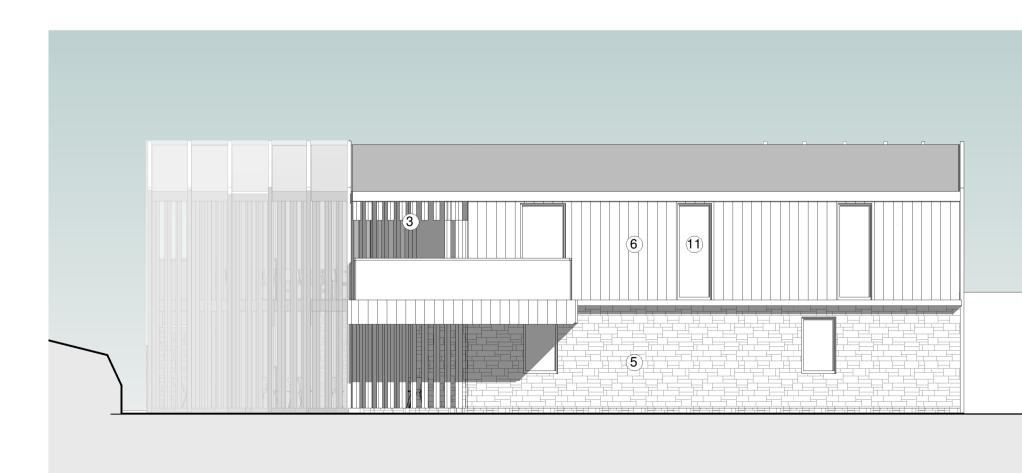


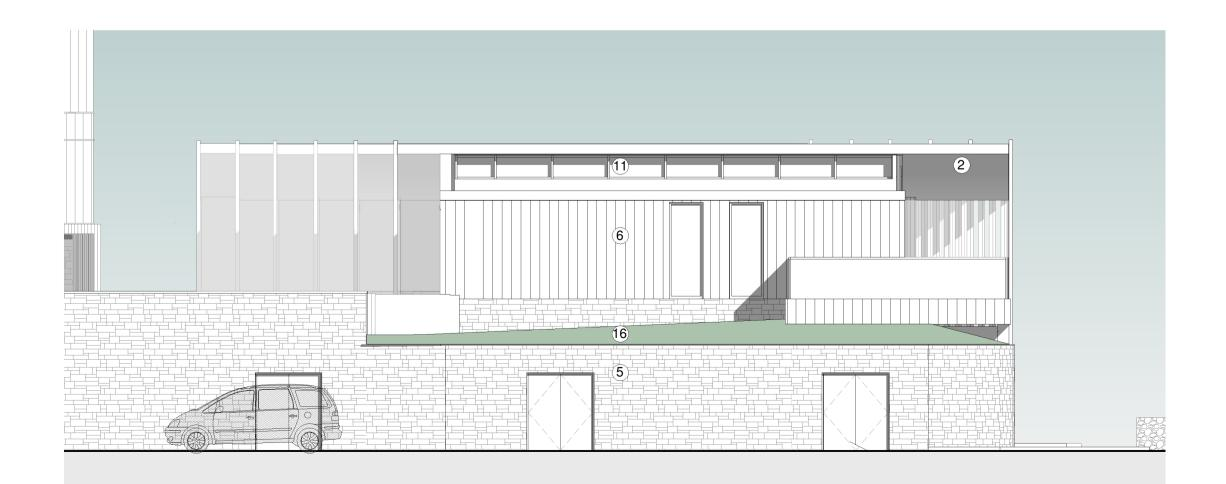
South Elevation - 2 bed



North Elevation - 2 bed



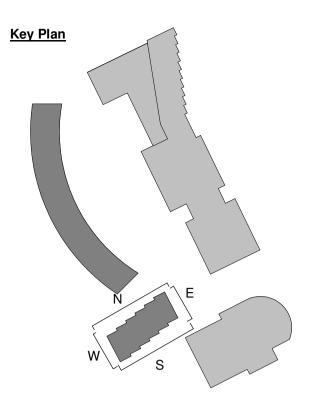
East Elevation - 2 bed



West Elevation - 2 bed

Notes

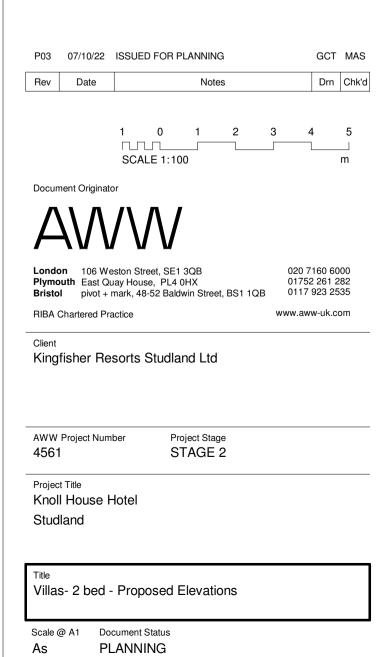
Do not scale from this document, unless for the purposes of planning applications where a scale bar is provided. Refer to figured dimensions only. All dimensions to be verified on site prior to construction. Report all discrepancies or ambiguities to the Document Originator immediately. This document is to be read in conjunction with relevant documents, drawings and standards.



Proposed Materials

(01	Curtain Wall Glazing - Dark Grey Stick System & Matching Doorsets
(02	Timber Cladding - Vertical Shiplap
(03	Vertical Open Slatted Timber
(04)	Clear Glazed Frameless Balustrade
(05)	Purbeck Dressed Stone Wall
(06	Standing Seam Natural Grey Zinc
(11	Dark Grey Aluminium Doors and Windows
(12)	Green Wall
(13	PV Panels
(14	Timber Soffit
(15	Mansafe System
(16	Extensive Green Roof
(17)	Pressed Dark Grey Aluminium
(18	PPC Grey Toned Aluminium Vertical Railing Balustrade
(19	Stone Paving
(19	Perforated Dark Grey Aluminium Roller Shutter
(20	Timber Cladding - Horizontal Shiplap
(21	Planting - climbers/ plants
- -	- / - 1	

Opague glass



indicated Project Origin. Volume Level Type Role Number Rev 4561 AWW T1 ZZ DR A 30001 P03